
FIRE DESIGN OF CONCRETE AND MASONRY STRUCTURES

Software Tools Developed at the Czech Technical University in Prague









This outcome has been achieved with the financial support of the Ministry of Education, Youth and Sports of the Czech Republic, project No. MSM6840770001 (the first and the second author) and project CIDEAS No. 1M0579 (the third author).

Additional support from the grant No. **SGS11/001/OHK1/1T/11** (the first and the third author) provided by the Grant Agency of the CTU in Prague is greatly acknowledged.

Radek ŠTEFAN¹, Jaroslav PROCHÁZKA², Michal BENEŠ³

- 1) Czech Technical University in Prague, Faculty of Civil Engineering, Dpt. of Concrete and Masonry Structures, E-mail: radek.stefan@fsv.cvut.cz
- ²⁾ Czech Technical University in Prague, Faculty of Civil Engineering, Dpt. of Concrete and Masonry Structures, E-mail: jaroslav.prochazka@fsv.cvut.cz
- 3) Czech Technical University in Prague, Faculty of Civil Engineering, Centre for Integrated Design of Advanced Structures & Dpt. of Mathematics, E-mail: benes@mat.fsv.cvut.cz

INTRODUCTION

Software tools to fire design of concrete and masonry structures developed at the Czech Technical University in Prague are presented in this poster.

These tools have been developed in MATLAB environment. They are available for free on:

http://concrete.fsv.cvut.cz/~stefan/research.htm

TempAnalysis

Computer program for thermal analysis of rectangular cross-sections exposed to fire (Štefan, Procházka, 2009)

- ► One-dimensional or two-dimensional problem.
- ► Spatial discretization using a Finite Element Method.
- ► Time discr. using a semi-implicit difference scheme.
- ► A two-dimensional problem can be solved either using a simplified approach proposed by Hertz (2006) (based on two separate 1D solutions) or with the use of 2D FEM.
- ► Arbitrary material (material with constant material properties, material with time-dependent material properties, concrete according to EN 1992-1-2 (2004)).
- ► An analysed cross-section can be protected by insulation on the fire-exposed sides.
- ► A design fire scenario is represented either by the standard fire curve or by the parametric curve according to EN 1991-1-2 (2002).
- ▶ One-, two-, three- or four- sided fire exposure.
- ► Outputs: temperature of any point of the analysed cross-section, temperature profile, temperature field

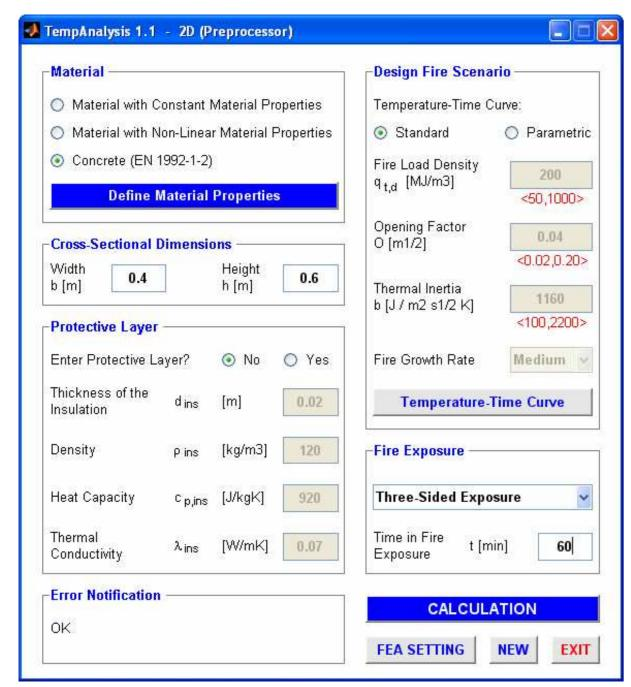


Fig. 1 TempAnalysis pre-processor dialog window

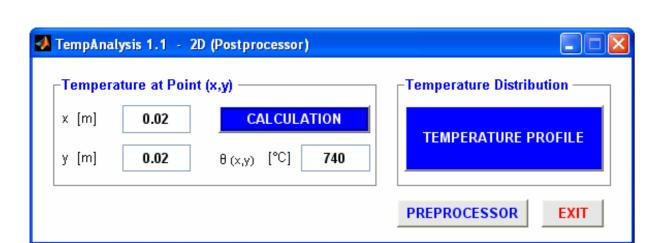


Fig. 2 TempAnalysis post-processor dialog window

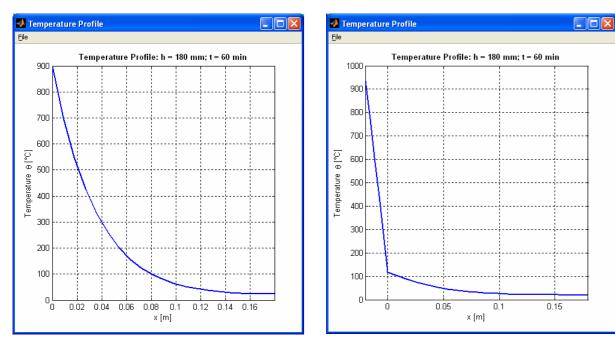


Fig. 3 TempAnalysis - 1D temperature profiles

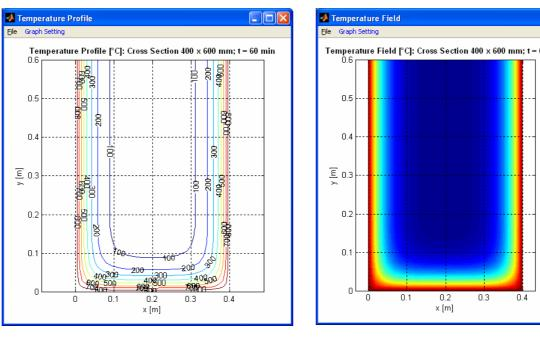


Fig. 4 TempAnalysis - 2D temperature profile/field

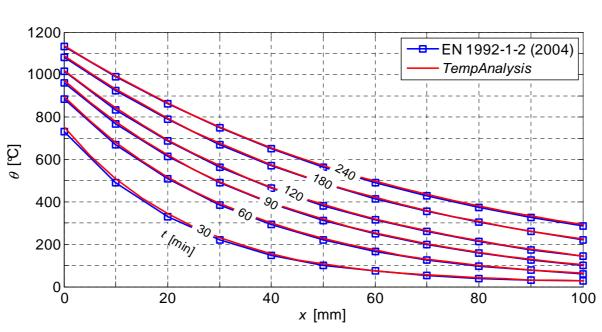


Fig. 5 Results comparison - 1D

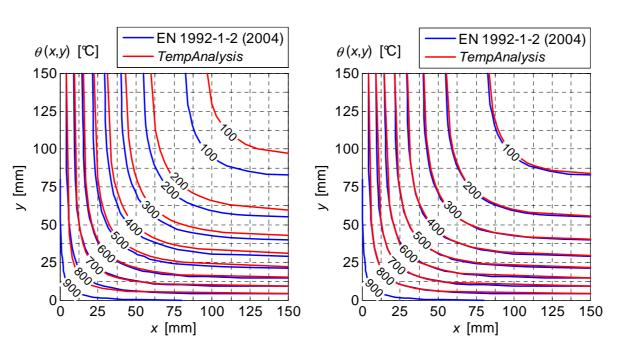


Fig. 6 Results comparison - 2D (left: simplified algorithm; right: 2D FEM)

HygroThermAnalysis

Computer program for hygro-thermal analysis of concrete rectangular cross-sections exposed to fire (Štefan, Beneš, 2010)

- ► Based on Bažant-Thonguthai (1978) model for hygrothermal behaviour of concrete at high temperatures.
- ► One-dimensional or two-dimensional problem.
- Spatial discretization using a Finite Element Method.
 Time discr. using a semi-implicit difference scheme.
- Prediction of spalling-damage using a heuristic
- engineering criterion (see Beneš et al., 2011).

 ▶ Outputs: (i) temperature, water content and pore pressure of any point of the analysed cross-section; (ii) graphical expression of a temperature, water content and pore pressure distribution; (iii) graphical
- expression of a spalling damage spatial distribution.

 ▶ In the current version of this software, mechanical load is neglected (spalling is assumed to be caused only due to the pore pressure), however, the more complex thermo-hygro-mechanical model is currently being included in this software.

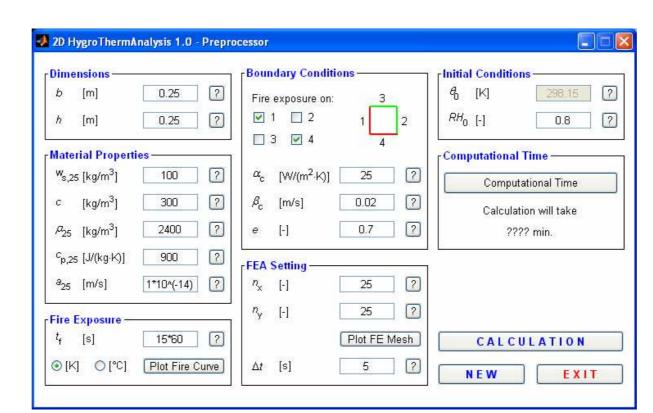


Fig. 7 HygroThermAnalysis pre-processor dialog window

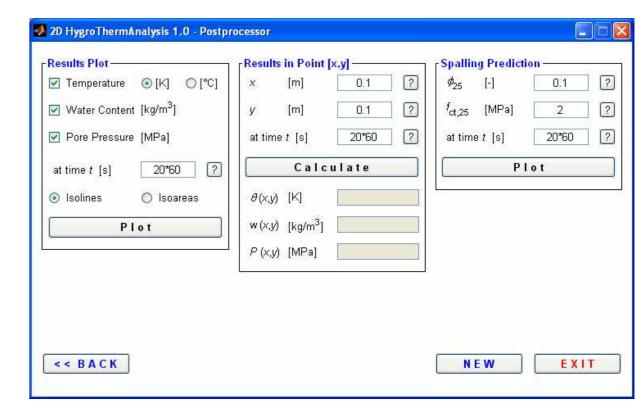


Fig. 8 HygroThermAnalysis post-processor dialog window

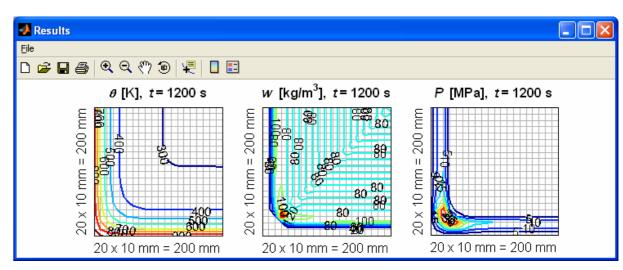
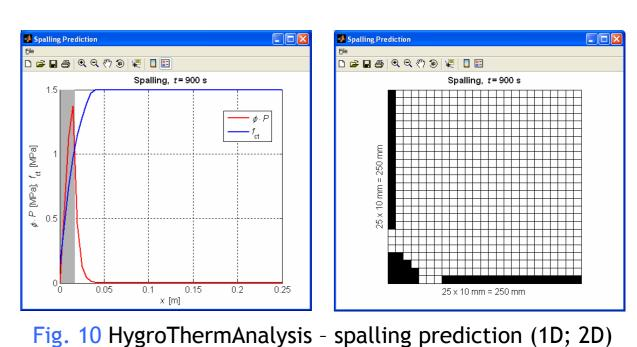


Fig. 9 HygroThermAnalysis - distribution of θ , w, P



rig. To riggiornarialization spatting prediction (10, 2)

FiDeS (<u>Fi</u>re <u>De</u>sign <u>S</u>oftware)

Software package to fire design of concrete and masonry structures according to Eurocodes (Štefan, 2010)

- ► Consists of five computer programs.
- ► Under development (in the actual version, the user interface is only in Czech).

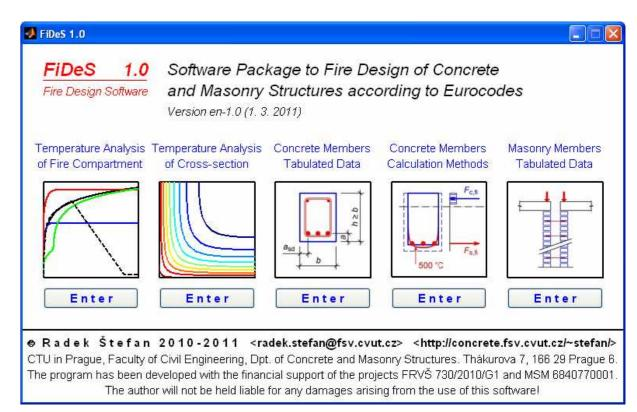


Fig. 11 FiDeS dialog window

References

Bažant, Z. P., Thonguthai, W (1978), Pore Pressure and Drying of Concrete at High Temperature. J. Eng. Mech. Div. 104 (1978), 1059-1079.

Beneš, M. et al. (2011), Analysis of coupled transport phenomena in concrete at elevated temperatures, Appl. Math. Comput. (accepted 2011), DOI: 10.1016/j.amc.2011.02.064. EN 1991-1-2 (2002), Eurocode 1: Actions on structures - Part 1-2: General actions - Actions on structures exposed to fire, CEN, Brussels.

EN 1992-1-2 (2004), Eurocode 2: Design of concrete structures - Part 1-2: General rules - Structural fire design, CEN, Brussels.

Hertz, K. (2006), Users Guide for the Program ConTemp.exe [online], Kgs. Lyngby: DTU, Institute of Building Structures, 2006. URL:

http://www.byg.dtu.dk/English/Research/Software.aspx

<u>Štefan</u>, R. (2010), FiDeS - Software Package for Fire Design of Concrete and Masonry

Structures according to Eurocodes [software online]. Prague: CTU in Prague, Faculty of
Civil Engineering, 2010. (in Czech) URL: http://concrete.fsv.cvut.cz/~stefan/

Štefan, R., Beneš, M. (2010), HygroThermAnalysis [software online]. Prague: CTU in Prague, Faculty of Civil Engineering, 2010. URL: http://concrete.fsv.cvut.cz/~stefan/
Štefan, R., Procházka, J. (2009), TempAnalysis - Computer Program for Temperature Analysis of Cross Sections Exposed to Fire [software online]. Prague: CTU in Prague, Faculty of Civil Engineering, 2009. URL: http://concrete.fsv.cvut.cz/~stefan/